

Continually Fluoride Releasing Aesthetic Dental Restorative Material





Research is our best product



BEAUTIFIL II

More than just filling

BEAUTIFIL II stands out for its aesthetic appearance with excellent colour harmonisation, exceptional handling properties and its anti-plaque effect. The patented filler technology integrates the light transmission and diffusion properties of natural teeth. This enables naturally appearing restorations with even one layer.

BEAUTIFIL II has the ability to continually release fluoride and offers patients effective protection against secondary caries. This property can be further enhanced to a double fluoride release with SHOFU's FL-Bond II, a 2-step self-etching, fluoride releasing bonding system.

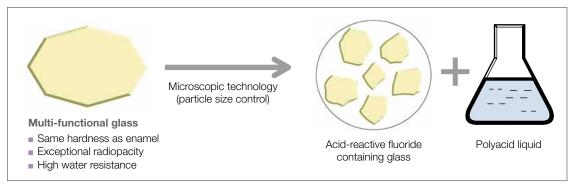
The hardness of the glass filler used as raw material of BEAUTIFIL II is similar to that of enamel and is antagonist-friendly. The material is therefore suitable for both anterior and posterior teeth.

In addition, Beautifil Flow and Beautifil Opaquer are flowable and masking variations for an expanded field of application.

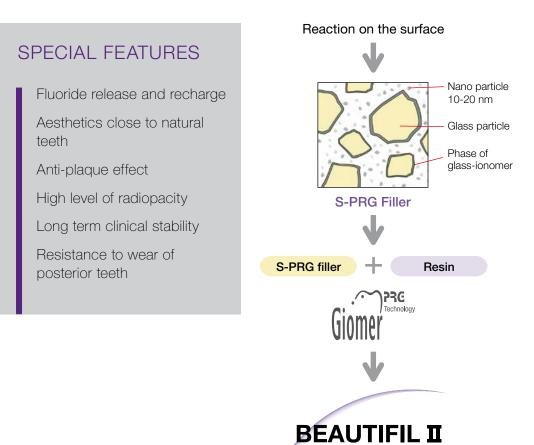
Giomer

As a Giomer, BEAUTIFIL II is based on the PRG (Pre-Reacted Glass-ionomer) technology. The inorganic filler consists of pre-reacted micro-glass particles. By integrating the reaction into the manufacturing process, a stable glass-ionomer phase is formed on the surface of the glass particles. Any further reaction in the oral environment (water absorption) is excluded. The S-PRG fillers (Surface Pre-Reacted Glass-ionomer) give the composite specific features, such as the recharge and release of fluoride or the anti-plaque effect, without impairing its physical parameters.

Production process



S-PRG technology



Release and recharge of fluoride

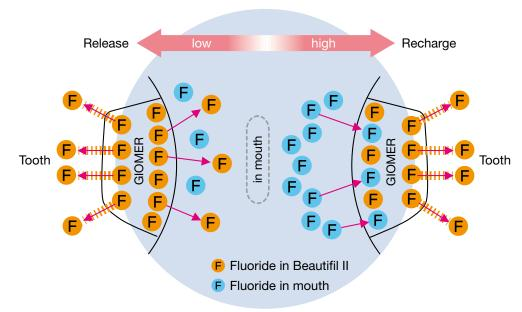
The S-PRG fillers contained in BEAUTIFIL II have the ability to release and recharge with fluoride depending on the fluoride concentration in the mouth. The strength and stability of the composite remain unaffected.

The release of fluoride takes place exactly where the effect can best develop. This means that the adjacent contact areas of the natural hard tooth structure are effectively protected from caries due to permanent local remineralisation.

BEAUTIFIL II recharges with fluoride ions via external sources such as fluoride rinses, professional treatment or toothpastes.

This property and effect was clinically proven in an 8-year study.1

The use of the coordinated bonding agent FL-Bond II enhances the release of fluoride and improves the protection against caries.



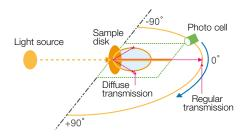
Concentration of fluoride in the mouth

Process of fluoride release and recharge in the mouth

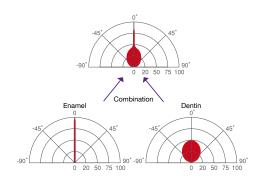
Characteristic features

Conducts light naturally

BEAUTIFIL II can recreate the effects of light transmission and diffusion of natural teeth due to its unique filler technology. Thanks to the perfect adaption you will achieve invisible restorations with the optical features of natural teeth.



Two Dimensional Goniophotometry



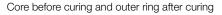
Colour stability

The shade of BEAUTIFIL II negligibly differs during modelling as well as before and after curing.

This ensures the right colour match even while layering.



BEAUTIFIL II Product A



Recommended use of colours

BEAUTIFIL II comes in 12 different colours.

The universal colours – A1, A2, A3, A3.5, A4, B1, B2, B3, C2 and C3 – have been specially designed for a rational layering technique.

In addition, the opacious dentin colours – A2O and A3O – are particularly suitable for multi-colour layering.

The enamel shade – Inc – offers highest translucency for aesthetically demanding anterior tooth restorations.

For the treatment of bleached teeth, use the Bleaching White shade – BW.


The indicators of the shade guides are made of genuine BEAUTIFIL II composite. They simulate the thickness of natural teeth to simplify the determination of the shade.



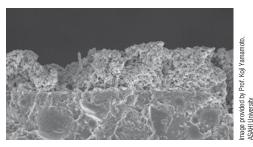
Anti-plaque effect

By the interaction between the components of saliva and the elements from S-PRG fillers in BEAUTIFIL II, a material film is formed on the area restored with BEAUTIFIL II. The material film that is continuously regenerated repeatedly minimizes the plaque adhesion and thus the colonization of bacteria.

Even if this film is removed, for example by teeth cleaning, subsequent protective layers are produced by the saliva.



BEAUTIFIL II (with S-PRG filler): sporadic plaque formation



Conventional composite resin (without S-PRG filler): extensive plaque formation

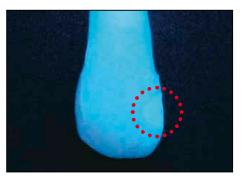
Optimum polishability

Due to the average particle size of 0.8 µm and the integration of nanofillers (10-20 nm), BEAUTIFIL II is quick and easy to polish. The homogenous surface supports the anti-plaque effect.



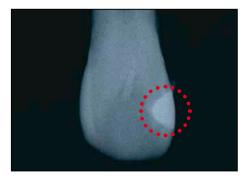
Fluorescence

The fluorescence of BEAUTIFIL II is similar to that of natural teeth. The impact of visual influences such as UV light is minimized.



Extraordinary radiopacity

The radiopacity is 1.7 times higher than enamel and 3 times higher than dentin and permits reliable visual X-ray diagnostics.



Outstanding handling properties

BEAUTIFIL II is easy to form and can easily be attached to the prepared hard tooth structure. The viscosity of the material, which is only slightly dependent on temperature, ensures stable modelling properties without sticking to the instruments.

The "one touch cap" of the syringe has been enhanced for easy dispensing and accurate application.



Reliable strength and durability

The homogenous microstructure of BEAUTIFIL II, with its high filler loading, ensures excellent physical properties with long-term stability and a high degree of flexural strength. These outstanding material properties have been clinically proven and documented in an 8-year study.¹

Physical properties

Compressive strength	Flexural strength	Vickers Hardness	Wear resistance	Filler loading	Average filler size	Radiopacity	Fluoride release and recharge
330 MPa	130 MPa	62 HV	0.52 weight %	83.3 weight %	0.8 µm	3.4 Al:mm	yes

(In-house data: SHOFU Inc., R&D Dept.)



Confidence starts here

Before restoration



After restoration











nages kindly provided by Dr. Sushil Koirala

Indications

Direct restorations that demand highest aesthetics and biocompatibility such as:

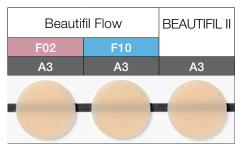
- Restorations of class I to V cavities
- Restoration of cervical erosion and root caries
- Repair of fractured incisal edges
- Veneers and posts
- Direct cosmetic repairs

System components

Beautifil Flow - Beautifil Opaquer - FL-Bond II

The flowable versions **Beautifil Flow** increase the range of indications. The moderately viscous F02 and the smooth-flowing F10 are coordinated to match the colours of BEAUTIFIL II precisely.

Our **Beautifil Opaquer** is available in two colours for masking discolourations, even with very thin film layers.



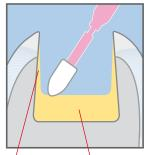
Shade coordination of BEAUTIFIL II and Beautifil Flow



The self-etching, two-step bonding system **FL-Bond II** also contains fluoride releasing S-PRG fillers and, in combination with BEAUTIFIL II, enhances the release of fluoride. FL-Bond II Primer is free of HEMA and acetone. FL-Bond II Bonding Agent is radiopaque and, thanks to its flowable consistency, easy to apply.

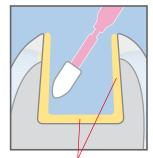


Low viscosity (other bonding agent)



Extremely Collection of thin bonding liquid at layer cavity floor

Moderate viscosity (FL-Bond II)



Equal bonding layer thickness

Order information



BEAUTIFIL II - 6 Color Set

- 6 BEAUTIFIL II syringes (A2, A3, A3.5, B2, A3O, Inc), 4.5 g each
- 1 Dura-White Stone (FL2)
- 1 Super-Snap Single Kit
- 1 OneGloss Trial Set
- Paper pad

PN 1775

PN 1776 Tips (6x 20 Tips at 0.25 g each)

BEAUTIFIL II - Cosmetic Kit

- 3 BEAUTIFIL II syringes (A2, A3, Inc), 4.5 g each
- 1 syringe Beautifil Flow F 02 (A2), 2 g
- 1 syringe Beautifil Opaquer (LO), 2 g
- 1 Dura-White Stone (FL2)
- 1 Super-Snap Single Kit
- 1 OneGloss Trial Set
- 2x 5 pcs syringe tips
- Paper pad

PN 1777





BEAUTIFIL II

Syringes 4.5 g each / Tips 20 pcs, 0.25 g each

Charle	PN			
Shade	Syringes	Tips		
A1	1401	1752		
A2	1402	1753		
A3	1403	1754		
A3.5	1404	1755		
A4	1405	1756		
B1	1408	1759		
B2	1409	1760		
B3	1410			
C2	1412	1763		
C3	1413			
Inc (Incisal)	1415	1766		
BW (Bleaching White)	1416	1767		
A2O (opacious A2)	1419	1770		
A3O (opacious A3)	1420	1771		



OneGloss Set

One step finishing and polishing system of silicone polishers for composite restorations **PN 0180**



SHOFU INC. 11 Kamitakamatsu-cho, Fukuine, Higashiyama-ku, Kyoto 605-0983, Japan (www.shofu.co.jp) SHOFU DENTAL ASIA-PACIFIC PTE. LTD. 10 Science Park Road, #03-12 The Alpha, Science Park II, Singapore 117684 (www.shofu.com.sg) SHOFU DENTAL TRADING (SHANGHAI) CO., LTD. No. 645 Jiye Road, Sheshan Industrial Park, Songjiang, Shanghai 201602, China (www.shofu.com.cn) SHOFU DENTAL CORPORATION 1225 Stone Drive, San Marcos, CA 92078-4059, USA (www.shofu.com) SHOFU DENTAL CORPORATION 1225 Stone Drive, San Marcos, CA 92078-4059, USA (www.shofu.com) SHOFU DENTAL GmbH EC REP Am Brüll 17, 40878 Ratingen, Germany (www.shofu.de) SHOFU is a registered trademark of SHOFU INC. All other trademarks and registered trademarks are the property of their respective holders. SHOFU INC. reserves the right to change specifications without notice.